

Supporting New Hampshire's Workforce The Urgent Case for Public Higher Education Funding

Senate Finance Budget Hearing April 21, 2023

© 2021 University System of New Hampshire. All rights reserved.

Supplying NH's Workforce







NH employer partners, collaborating on internships and hiring



Higher likelihood of non-resident graduates working in state if they complete a NH internship.



\$50 million in operating expense reductions

have improved operational efficiency.

Five years of flat tuition and **significant increases in financial aid** have reduced net tuition for NH students

Additional state support is needed to continue the momentum.

USNH Operating Budget Request



In Millions	Actual						USNH Requested					House Adopted Budget						
	F	Y 22	F	Y 23		Total	F	Y 24		FY 25		Total	F	Y 24	1	FY 25	•	Total
Efficiency Request	\$	88.5	\$	88.5	\$	177.0	\$	91.2	\$	91.2	\$	182.4	\$	91.2	\$	91.2	\$	182.4
Additional Prioritized Needs																		
PSU and KSC: Strengthen Workforce Partnerships								3.0		8.0		11.0		3.0		3.0		6.0
PSU and KSC: Maintain NH undergrad financial aid								1.0		2.0		3.0		1.0		4.0		5.0
Coop Ext: Strengthen health/well-being of Granite Staters								-		3.0		3.0		-		3.0		3.0
Total USNH operating appropriations	\$	88.5	\$	88.5	\$	177.0	\$	95.2	\$	104.2	\$	199.4	\$	95.2	\$	101.2	\$	196.4

USNH supports the House-adopted budget

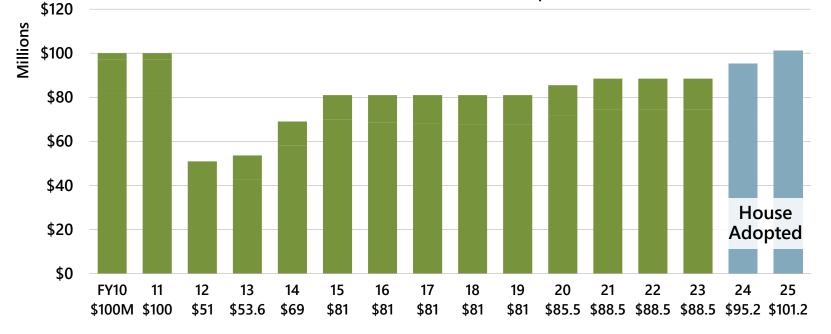


- Extend the tuition freeze through FY25 and maintain financial aid for New Hampshire students.
- Build and strengthen workforce partnerships in the Monadnock, Lakes and North Country regions.
- Expand Cooperative Extension programming to address well-being and aging challenges through educational resources.

USNH Appropriations



USNH State Appropriations FY10-FY24/25 House Adopted



Does not include one-time funding.



Blockchain Quality Assurance Center \$1.5 million in House adopted

- Recommendation of the Commission on Cryptocurrencies and Digital Assets
- Utilizes existing expertise at the UNH Interoperability Lab (IOL) to rapidly expand testing and quality assurance services to meet industry demand.
- One-time seed funding will create a selfsustaining operation and establish NH as an attractive destination for Blockchain entrepreneurs and businesses.

Whittemore Center Renovations \$6 million in House adopted

- First facility upgrade since opening in 1995.
- Upgrade the ice surface, equipment, HVAC systems, and student-athlete facilities to bring the facility up to par with peer institutions.
- Will attract and retain outstanding studentathletes, support community and regional events, and bring more visitors and revenue to the state.
- Project Funding
 - UNH: \$14 million
 - **Private Donors**: \$10 million
 - State: \$6 million

Contact



James W. Dean, Jr. UNH President and USNH Interim Chancellor

james.dean@unh.edu Office: (603) 862-2450

Catherine A. Provencher USNH Chief Administrative Officer

<u>catherine.provencher@usnh.edu</u> Cell: (603) 494-0638 Office: (603) 862-1622

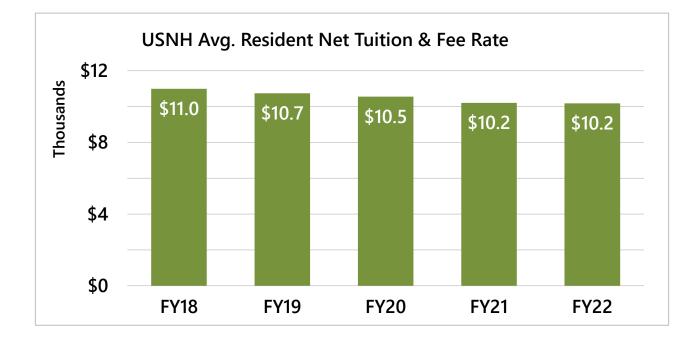
Tom Cronin Assistant Vice-President, Public Affairs <u>thomas.cronin@unh.edu</u> Cell: (603) 264-5659



Appendix A Supporting Material

Supporting students...

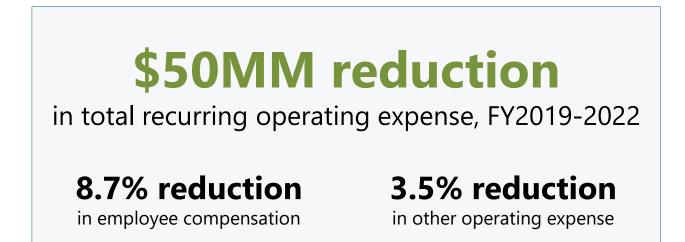




Five years of flat tuition and significant increases in financial aid have reduced net tuition to meet our mission of affordable, accessible high-quality education.

...by reducing costs





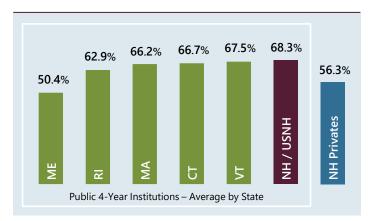
USNH spends about **\$3,100 annually per student** on day-to-day operational expenses, compared to the New England 4-year public average of **\$4,150**.



"The system's financial discipline and successful execution of cost-cutting measures in the midst of challenged market conditions demonstrates strong management credibility... A moderately large research enterprise, good donor support and absence of defined benefit pension exposure are tempered by low state support[.]" - Moody's (11/18/22)

USNH Quality Metrics

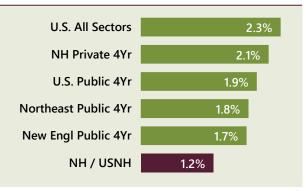




Bachelor's 6-Year Graduation Rate

U.S. Dept. of Education, National Center for Education Statistics, IPEDS. FY21 provisional data, most recent available.

Student Loan Default Rate



National Student Loan Data System, official 3-year default rates released 10/2022 on borrowers entering repayment in 2019. New England and Northeast averages exclude NH/USNH. Universally low default rates reflect COVID-related moratorium on repayment.

NH Exports High School Grads



Resident High School Grad Enrollment Out of State

	4-Yr College Enrollment	"Exporter Rank"		2- and 4-Yr Enrollment	"Exporter Rank"
VT	57.8%	1	VT	52.5%	1
NH	56.3%	2	NH	48.0%	3
New Engl Avg	46.2%		New Engl Avg	38.0%	
US Avg	25.3%		US Avg	20.0%	

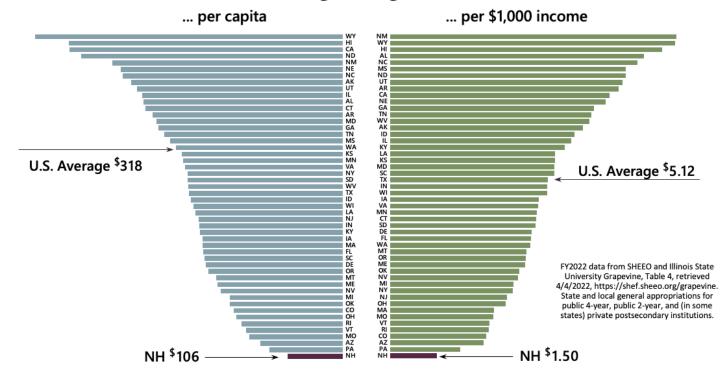
New England and US averages of residents going out of state for college exclude NH. NH rank of 3rd highest in 2- and 4-year enrollment out-migration follows Alaska, 2nd at 50.6%.





Last in State Support

State Funding for Higher Education

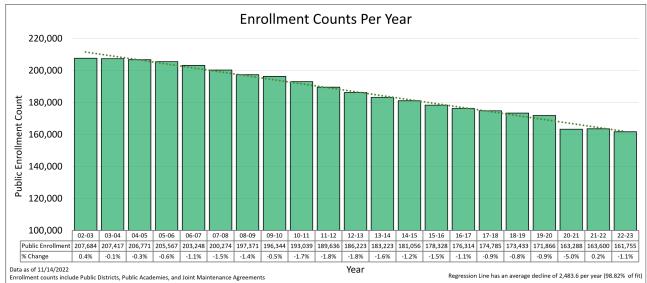






Demographics

NH's student enrollment declines are occurring across the region.

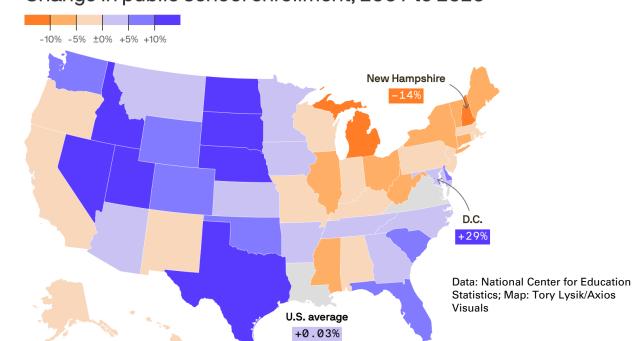


NH K-12 Public School Enrollment, NHDOE





Demographics



Change in public school enrollment, 2009 to 2020

Challenges



Regional Competition

Over 56% of recent NH HS grads enrolled out of state, compared to the national average 25%.

- Lower state support leads to higher in-state tuition.
- Higher in-state tuition makes it easier for other states to compete for NH students.
- Additionally, other states provide more support to their students.



